
# ASP.net MVC

# Tips, Tricks & Hidden Gems

Shay Friedman


## Shay Friedman



shayf@codevalue.com | @ironshay

http://IronShay.com | http://CodeValue.com





# ASP.net MVC



## 





# Phil Haack @haacked



## "open source"

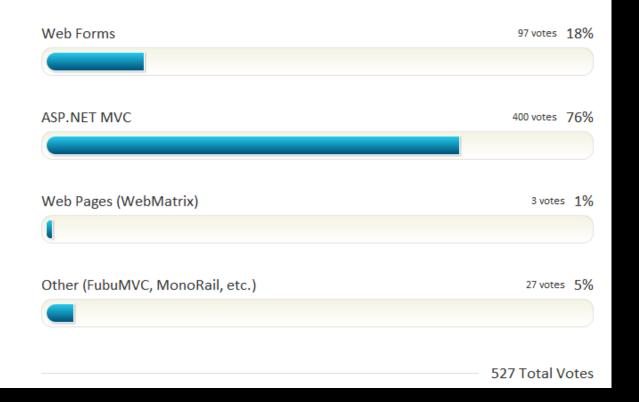




**???** 

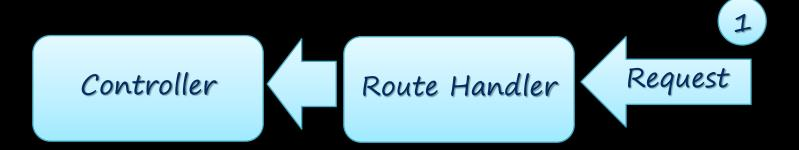


## What web development framework do you use in the .NET world?



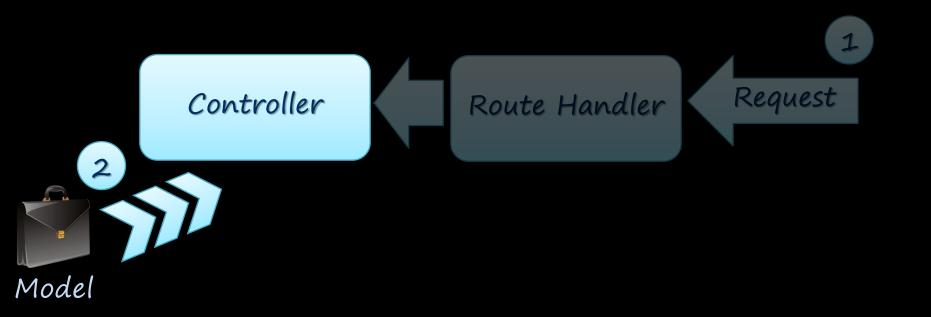


http://www.mysite.com/people/create



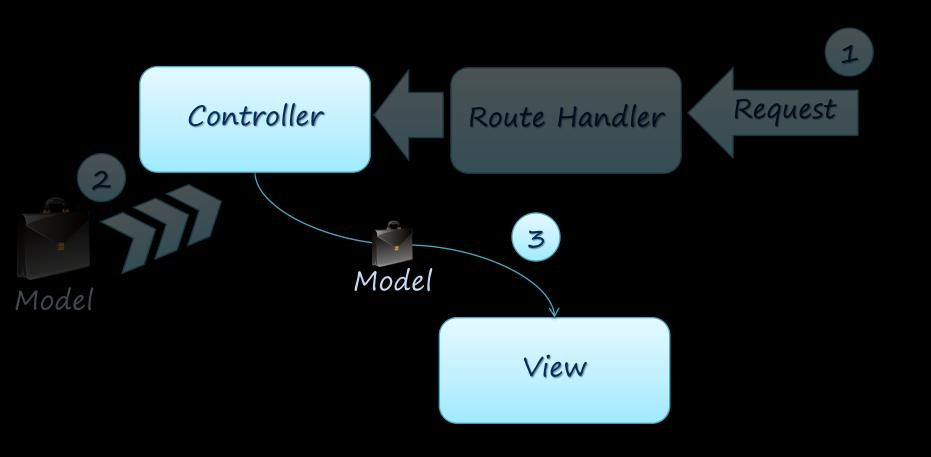
Step 1

Incoming request directed to **Controller** via the **Route Handler CodeValue** 



Step 2

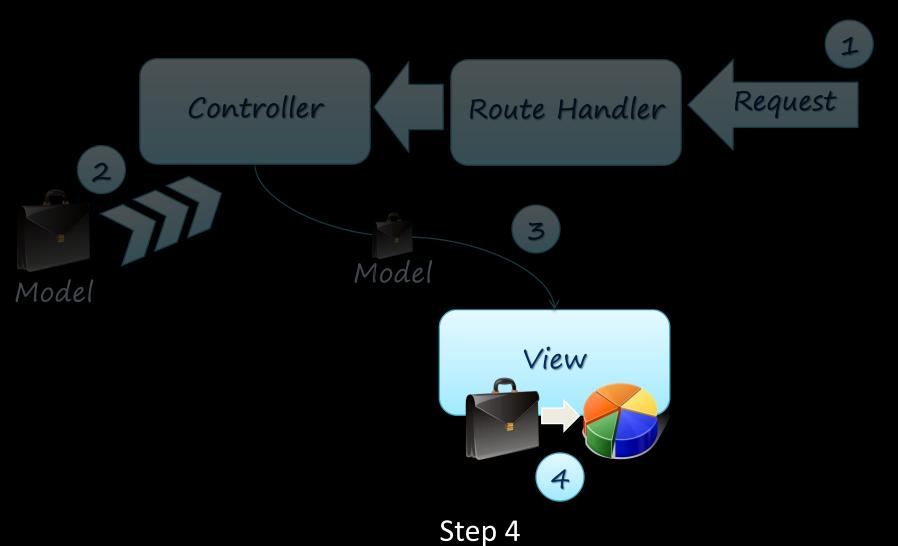
Controller processes request and gets/forms a data Model CodeValue



Step 3

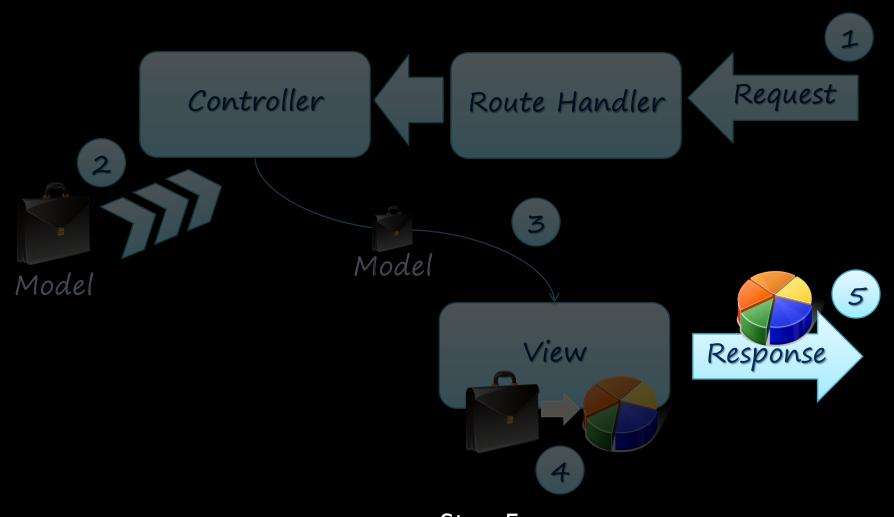
Model is passed to View





View transforms Model into appropriate output format

CodeValue

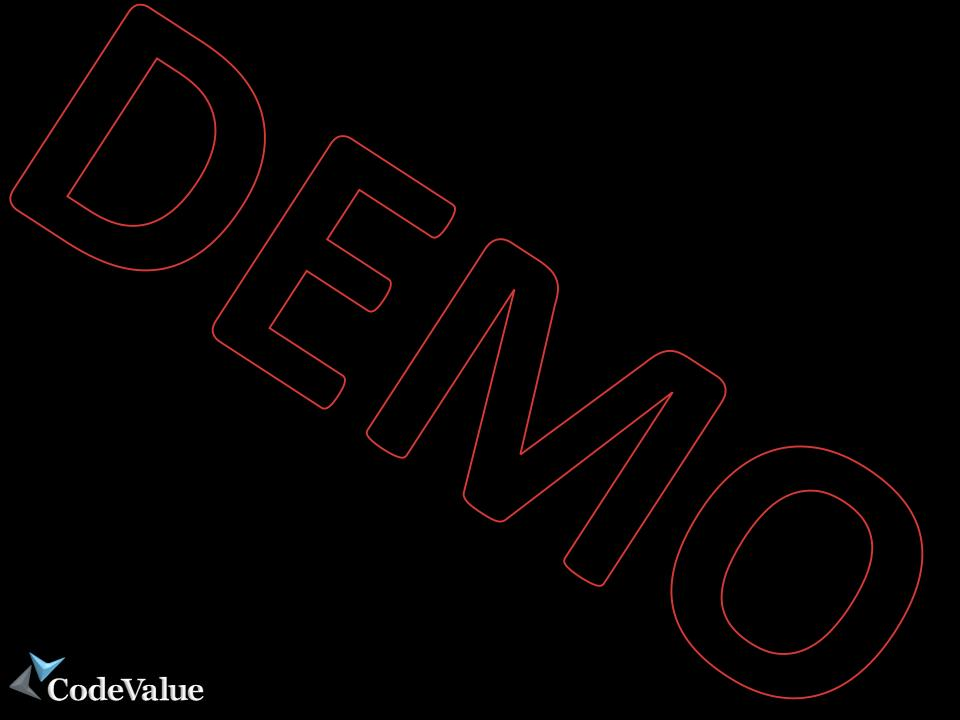


Step 5 Response is rendered











Home

Packages

Contribute

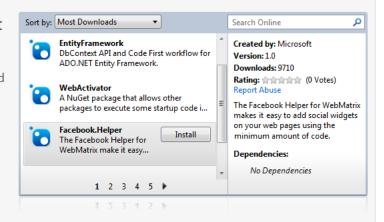
Documentation

### Jump Start Your Projects with NuGet

NuGet is a Visual Studio extension that makes it easy to install and update open source libraries and tools in Visual Studio.

So install NuGet and get a jump on your next project!





Sign In

#### About

When you use NuGet to install a package, it copies the library files to your solution and automatically updates your project (add references, change config files, etc). If you remove a package, NuGet reverses whatever changes it made so that no clutter is left.

#### NuGet 1.5 released!

Take 5 minutes and UPGRADE NOW using the Visual Studio Extension

Manager. Why? Because there's a pile of new features and it will make your
life easier!

All these details and more here...

### Important Notice

You can develop your own package and share it via the NuGet Gallery. Read the documentation for more details on how to create and publish a package. If you don't plan on submitting a package, there's no need to register.



# ASP.net MVC

http://asp.net/mvc

http://aspnet.codeplex.com





- shayf@codevalue.com
- eironshay
- http://IronShay.com